Upcoming Events

Obesity and Laminitis UQ St Lucia

2nd June 2015 1965 Vet Alumni Reunion **July 2015**

The University of Queensland's Equine Specialist Hospital at the Gatton Campus is a state-of-the art Specialist Hospital, staffed 24 hours a day, seven

About us

providing care for a range of performance and companion horses. The hospital is equipped to handle any emergency situation including colic, lacerations, fractures, dystocia, critically ill foals and neurologic cases requiring sling support. The hospital offers a full range of services for both high performance horses and loved companions including equine Surgery, Medicine, Reproduction, Advanced Diagnostic Imaging, Ophthalmology, Dentistry and Anaesthesia with a commitment to quality, both in the care of you horse and in our relationship with clients. Our specialist equipment includes CT imaging, nuclear scintigraphy, high speed treadmill, multiple operating theatres, and an intensive care unit for both adults and neonatal foals.

days a week. Our experienced team of Veterinarians includes registered Equine Veterinary Specialists,

Find out more >> **Meet our Team of Clinicians**



Andrew VanEps BVSc PhD MANZCVS DACVIM

Internal Medicine

Steven Zedler VMD DACVS

Lisa Kidd BVSc DipVetClinStds CertEO MANZCVS PhD

Barny Fraser BVSc MSc CertES(Orth) DiplECVS

Reproduction

Anaesthesia

Wendy Goodwin BVSC MANZCVS PhD

Diagnostic Imaging


Claire Underwood MA VetMB PhD

How to refer cases:

Margie McEwen BVSc DACVAA MANZCVS

The UQ Vets Equine Specialist Hospital aims to provide veterinarians and their patients with the highest possible standards

Find out more >>



the care and wellbeing of our patients. If you would like to refer a case to us please complete the Referral Form which can be found at the link below. Find out more >>

of veterinary care. We have state of the art

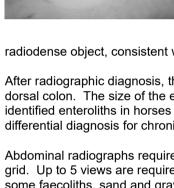
internationally recognised in their fields as well as a team of nursing staff, dedicated to

facilities, and specialists who are

A 3 year old Standardbred gelding presented with an acute

episode of mild to moderate colic. The horse had suffered

Find out more >>



more risk of complication).

part of the diagnostic process for all horses presented to the hospital for chronic intermittent colic. Radiographs of the abdomen in this case revealed a 30 cm diameter ovoid

💹 Equine Hospital

dorsal colon. The size of the enterolith was surprising for a horse of this age, however we have identified enteroliths in horses as young as 2 years old and this should always be considered a Abdominal radiographs require a powerful, ceiling mounted machine and a vertical bucky with grid. Up to 5 views are required to image the abdomen. Dense objects such as enteroliths, some faecoliths, sand and gravel can be identified on abdominal radiographs (and not generally with ultrasound) and an accurate diagnosis can guide the need for surgical intervention. Enteroliths that are identified radiographically can be removed electively if the patient is stable, allowing ideal preparation for surgery and avoiding progression to complete obstruction which is

Meet Dr Joan Norton **Internal Medicine VMD DACVIM** Dr. Norton attended the University of Pennsylvania School of

Veterinary Medicine and graduated with a VMD (2006) with an equine major. After an internship at Rood and Riddle Equine Hospital in Lexington KY, she returned to UPenn for a three year

residency in large animal internal medicine.

sometimes associated with devitalisation of bowel at the site where the enterolith is lodged (and

Joan is a board certified by the American College of Veterinary Internal Medicine (2010). After spending two years in private practice, Joan founded Norton Veterinary Consulting and Education Resources, a firm that offers a multitude of educational opportunities for horse owners, vet techs and veterinarians. Joan's clinical interests include all aspects of equine internal medicine especially emergency and critical care and neonatal intensive care. Her research research

working at Scone and performing equine and small anaesthesia on a routine basis Margie became passionate about veterinary anaesthesia. In 1997 she was awarded membership of the Australian and New Zealand College of

New York. Margie is a Diplomate of the American College of Veterinary Anaesthesia and

Margie worked at Washington State University (WSU) College of Veterinary Medicine and Tufts

Anaesthesia

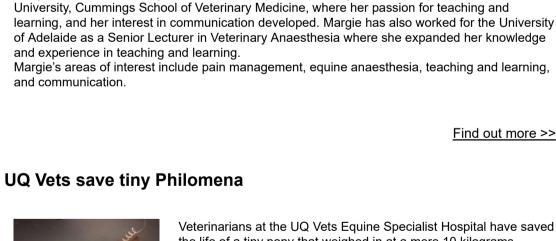
BVSc DACVAA MANZCVSc

After graduating from the University of Sydney, Margie worked in general practice for 8 years; 4 years of which were as an associate at Scone Veterinary Hospital (NSW). While

Veterinary Scientists, and then completed an anaesthesia residency at Cornell College of Veterinary Medicine, Ithaca,

interests include clinical equine internal medicine, critical care as well as early goal directed therapy in the treatment of sepsis.

Meet Dr Margie McEwan



Analgesia in 2002.

Veterinarians at the UQ Vets Equine Specialist Hospital have saved the life of a tiny pony that weighed in at a mere 10 kilograms. Miniature horse Philomena arrived at the hospital when she was only four days old, with sepsis and acute renal failure. Equine Internal Medicine Specialist Dr Joan Norton said Philomena had made a full recovery, thanks to early recognition of the problem and round-the-clock treatment in the Neonatal Intensive Care Unit.

Once every five years the Australian Veterinary Association (AVA) and the New Zealand

Find out more >>

Find out more >>

Veterinary Association (NZVA) join together for the Pan Pacific Veterinary Conference. This year, over 750 Australian and 200 New Zealand veterinary professionals will be the Brisbane Convention and Exhibition Centre in May.

Exhibition Hall and/or at the social events.

research in 2015.

Pan Pacific Veterinary Conference, 24-29 May

May 2015 from 7.15pm - 9.15pm at Customs House Brisbane. Pop it in your diary now and also send us an RSVP email.

details on the social program are in the conference booklet. The School of Veterinary Science stand in the exhibition hall is promoting the many services available to the profession through the clinic collective, "UQ VETS". Take the opportunity to contact or meet with one of our staff via our booth, the central meeting point for engagement. We look forward to catching up with you during the conference, at the School's booth in the

The School particularly wants to make contact with any of its Alumni who are attending the conference. So, in addition to calling in to chat at our booth, all Alumni are invited to attend The University of Queensland's Veterinary Alumni Cocktail Reception being held on Monday 25

RSVP via the conference organisers or contact us directly via email t.hudspith@uq.edu.au. Buses are available and will depart the conference venue for the event prior to start time. More

UQ Equine research funding grant secured Congratulations to Dr. Andrew Van Eps for receiving a prestigious Grayson-Jockey Club Research Foundation Grant to perform research on Supporting Limb Laminitis. The Grayson-Jockey Club Research Foundation board of directors has approved a budget of \$1,100,500 to fund equine

The budget will fund 10 new projects, seven second-year projects, and two Career Development

Find out more >>

Update your details and keep in touch!

community long after you graduate. Find out more here Update your details

Awards to encourage young scientists. Read more here

Donations and Bequests Why not choose how your contribution can make a difference within the School of Veterinary

As an alumnus of The University of Queensland you can enjoy the benefits of being part of the UQ

13/05/2019, 11:22 am

Facebook.jpg

CRICOS Provider No:00025B UQ Privacy Policy & Procedures

Gatton Qld 4343

1 of 1

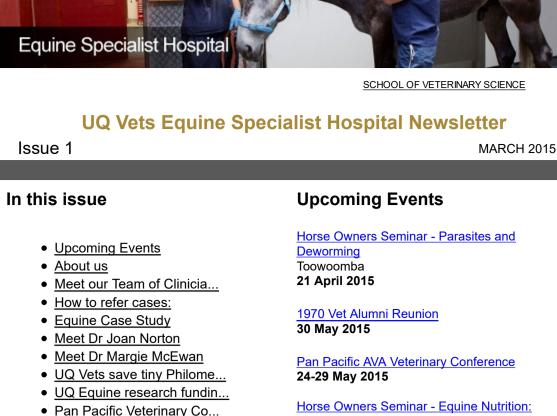
Science. How to give - UQ Giving

UQ Vets Equine Specialist Hospital The University of Queensland

Telephone: + 61 (7) 5460 1799 Email: uqvets.eq@uq.edu.au

use the link below. Unsubscribe

You are receiving this email because you have an affiliation with our faculty and have had a reason to provide us with your details in the past. To unsubscribe from future mailings, please



Joan Norton VMD DACVIM Surgery

Wynne Collins MVB PhD DACT

Aaron Hodder BVSc DACT

Joanne Rainger BVSc BSc PhD FANZCVS

